Debt 1:

Fundamentals of Debt

October 1 and 2, 2009

John Decker

Executive Director, CDIAC

State and Local Monthly Bond Volume

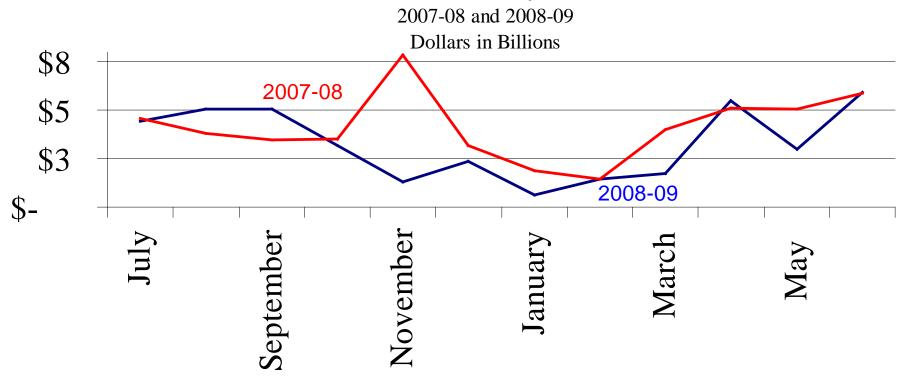
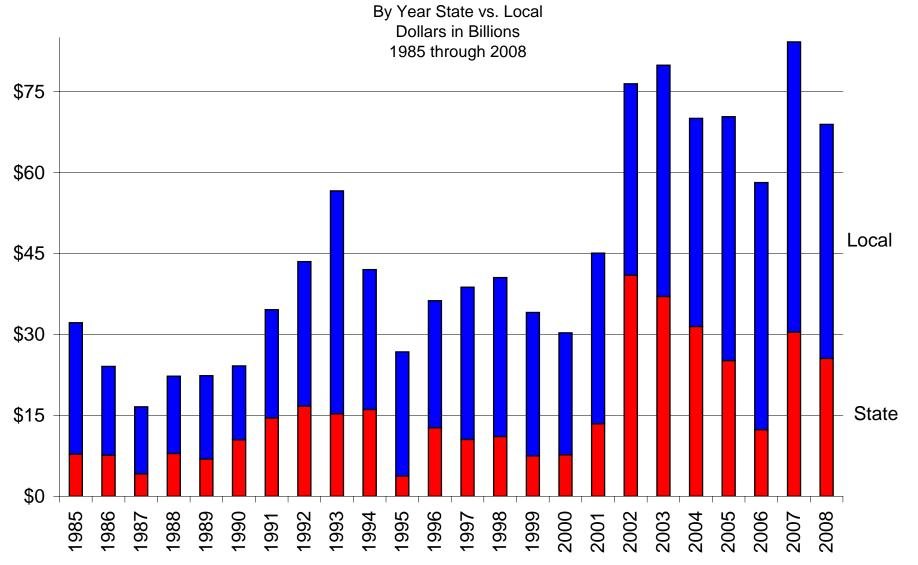


Figure 1
Volume of Debt Issued



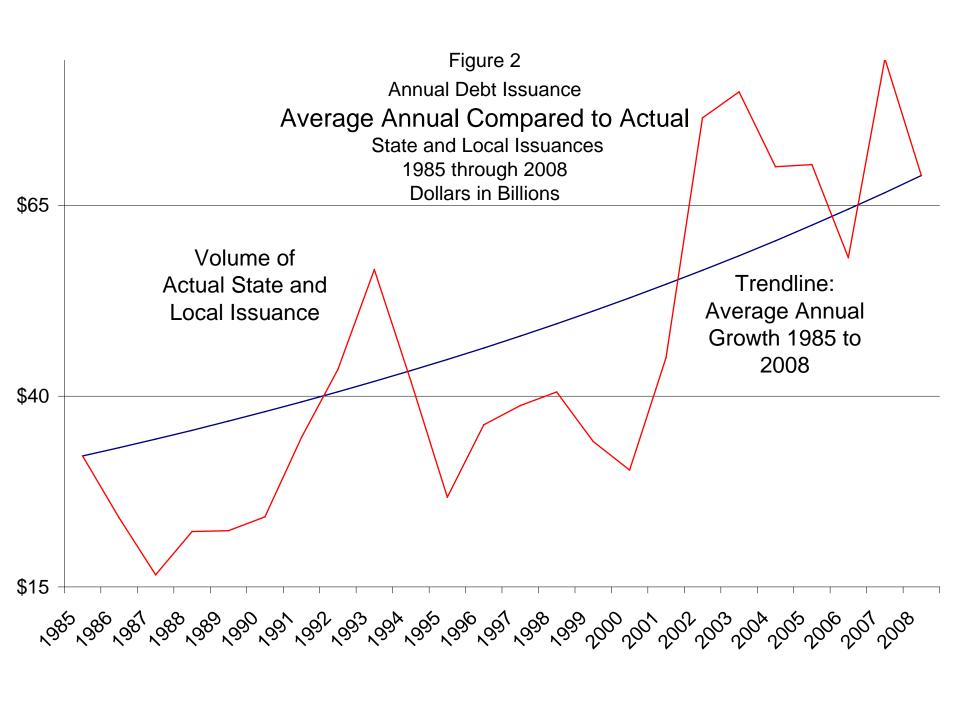


Figure 3 Annual Debt Issuance Average Annual Compared to Actual Local Issuance 1985 through 2008 \$48 **Dollars in Billions** Volume of **Actual Local** \$33 Issuance Trendline: Average Annual Growth 1985 to 2008 \$18 \$3 1985 1989 1993 1995 1999 2003 2005 2007 1987 1997 1991 2001

Figure 4 Annual Debt Issuance Average Annual Compared to Actual State Issuance \$48 1985 through 2008 **Dollars in Billions** Volume of Actual State Issuance \$33 \$18 Trendline: Average Annual Growth 1985 to 2008 \$3

1985

1987

1989

1991

1993

1995

1997

1999

2003

2001

Figure 5
Annual Debt Issue
Comparison of State and Local Volume
1985 through 2008

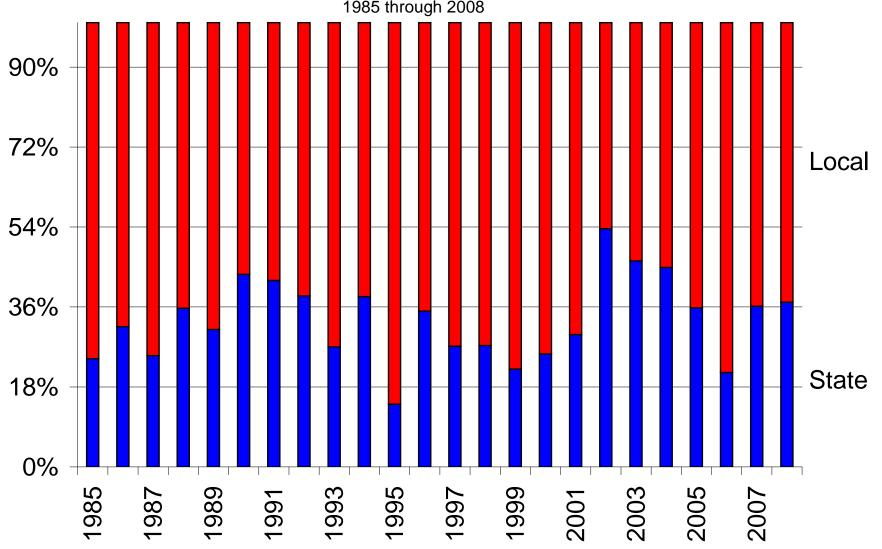


Figure 6
Annual State and Local Issuances
Comparison of Interim and Long-Term issuance, by Year

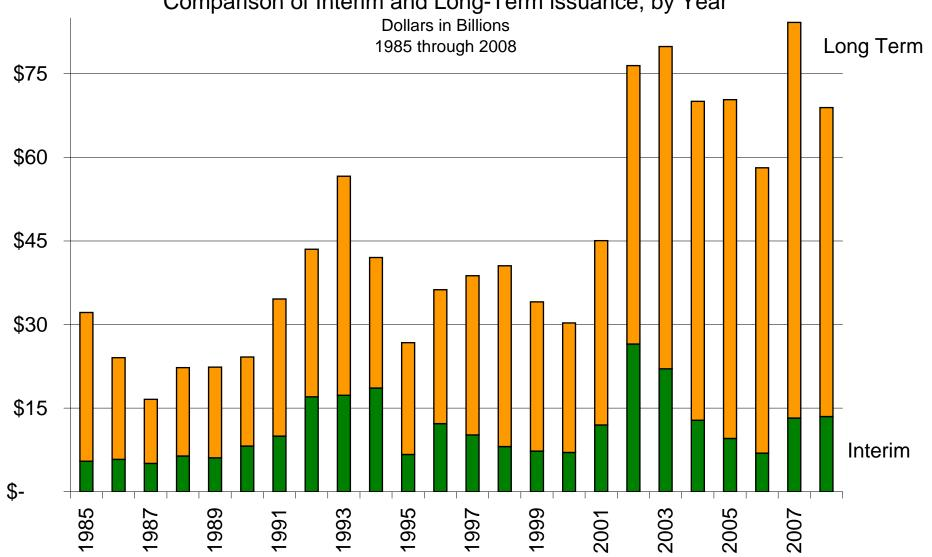
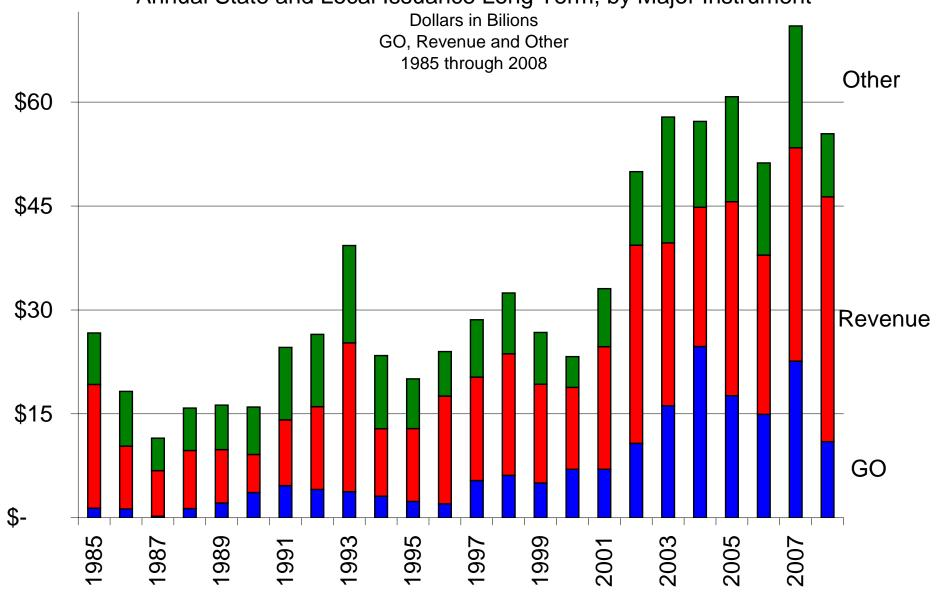


Figure 7
Annual State and Local Issuance Long Term, by Major Instrument



Investment Seminar 2: Advanced Concepts San Jose October 22-23, 2009

Debt Seminar 2: From Indenture Documents through Sale *Oakland*February 4 -5, 2010

Debt Seminar 3:Ongoing Administration: Disclosure and Debt Management

Berkeley March 11-12, 2010