CDIAC

CALIFORNIA
DEBT AND
INVESTMENT
ADVISORY
COMMISSION

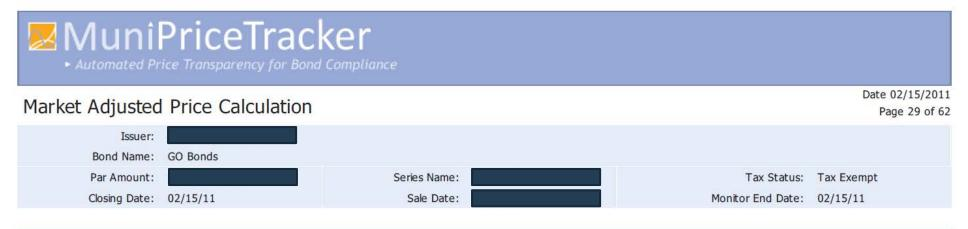
SESSION ONE

EXAMINING BOND TRADING TODAY: ADDRESSING TRANSPARENCY, EFFICIENCY, AND FAIRNESS 10/21/2015

Blue Rose Capital Advisors - Johan Rosenberg

100% of Premium Not Explained By Market 1-30 Days after Issue

CALIFORNIA
DEBT AND
INVESTMENT
ADVISORY
COMMISSION



			User Defin	ed Threshold				
Bond Information	Trade Detail - T	hreshold Trade		Market Adjusted Statistics		tatistics		
CUSIP Maturity Original Original Yield Issue Price	Trade Date / Time	Trade Price	Trade Yield	Change in Market Index Yield	Market Adjusted Issue Yield	Market Adjusted Issue Price	Market Adjusted Trade Price*	% of Premium Not Explained By Market
	02/07/11 09:51 AM	107.056%	4.356%	0.090%	4.800%	103.476%	107.770%	100.000%
	02/07/11 09:51 AM	105.556%	4.540%	0.090%	4.800%	103.476%	106.270%	100.000%
	02/07/11 08:57 AM	104.670%	4.650%	0.090%	4.800%	103.476%	105.384%	100.000%
	02/04/11 05:04 PM	106.043%	4.480%	0.050%	4.760%	103.793%	106.440%	100.000%

CALIFORNIA DEBT AND INVESTMENT ADVISORY COMMISSION

Do changes in MMD explain 2ndary price changes?



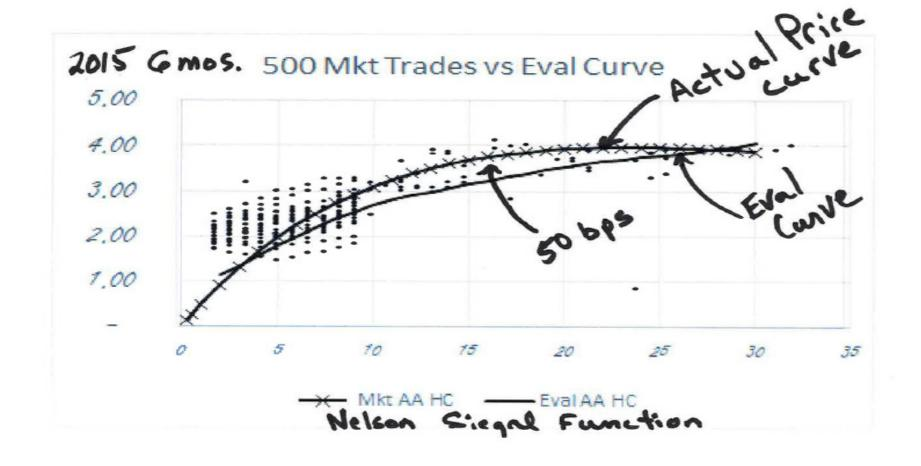
Sum of Unexplained Premium are de-factober additional distribution costs

User Defined Threshold											
Trade Detail - Market Adjusted Threshold Trades					Bond Information	Market Adjusted Price Calculation*					
Trade Date / Time	Trade Price	Trade Yield	Trade Par Amount	Trade Type	Original Issue Price	Market Adjusted Issue Price	Total Trade Price Premium	% of Premium Not Explained By Market	Unexp Issue Pr		
02/02/11 01:21 PM	114.858%	2.250%	\$35,000	Customer bought	114.682%	114.682%	\$62	100.000%		\$62	
02/14/11 03:41 PM	108.073%	4.233%	\$25,000	Customer bought	104.190%	103.632%	\$971	100.000%	/	\$971	
02/14/11 03:27 PM	105.862%	4.502%	\$20,000	Customer bought	104.190%	103.632%	\$334	100.000%		\$334	
02/14/11 10:47 AM	107.620%	4.288%	\$10,000	Customer bought	104.190%	103.632%	\$343	100.000%		\$343	
02/14/11 10:47 AM	105.395%	4.560%	\$10,000	Inter-dealer Trade	104.190%	103.634%	\$121	100.000%	\	\$121	
02/11/11 04:02 PM	108.073%	4.233%	\$10,000	Customer bought	104.190%	103.554%	\$388	100.000%		\$388	
02/11/11 03:27 PM	107.113%	4.349%	\$25,000	Customer bought	104.190%	103.554%	\$731	100.000%		\$731	

How should we think about these amounts?

Evaluation Curves Another way to see B/O Spreads


CALIFORNIA
DEBT AND
INVESTMENT
ADVISORY



MMD is Proprietary

What goes in?

- 1. Primary Market
- 2. Secondary Market
- 3. Institutional Opinions
- 4. Retail Market
- 5. Evaluation Curves
- 6. Trades
- 7. Statistics
- 8. ?
- 9. ?



Who uses it?

- 1. Dealers
- 2. Advisors
- 3. Issuers
- 4. Investors
- 5. Evaluation Services
- 6. Everybody

Contact Info

B.J. (Johan) Rosenberg, Chairman

952-746-6030 (direct)

bjrosenberg@blueroseadvisors.com

More than 610 clients in 35 states

