# Corporate & Investment Banking

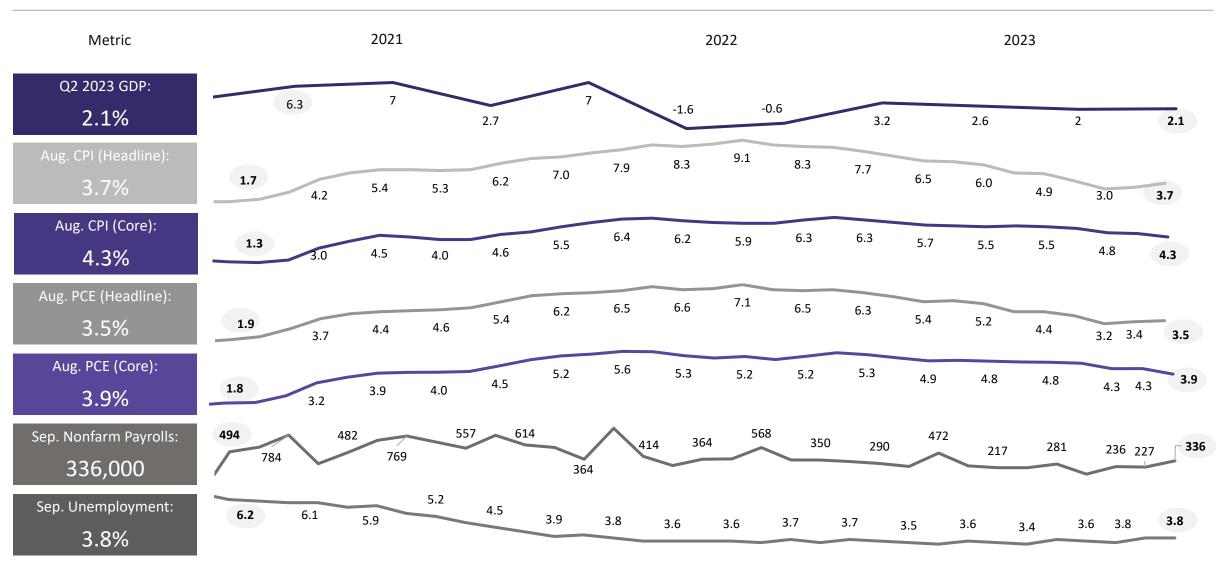


## Change on the Horizon

November 2, 2023 Vanessa McMichael, CTP, Director Head of Corporate and Public Entity Strategy



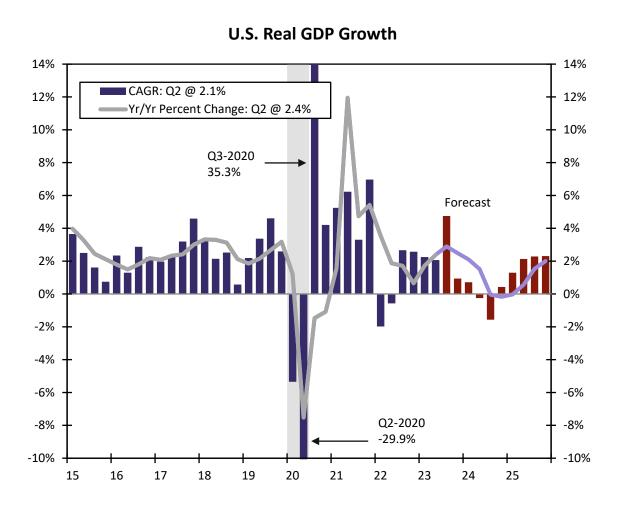
### Economic Snapshot: 2021 – 2023 Year-to-Date



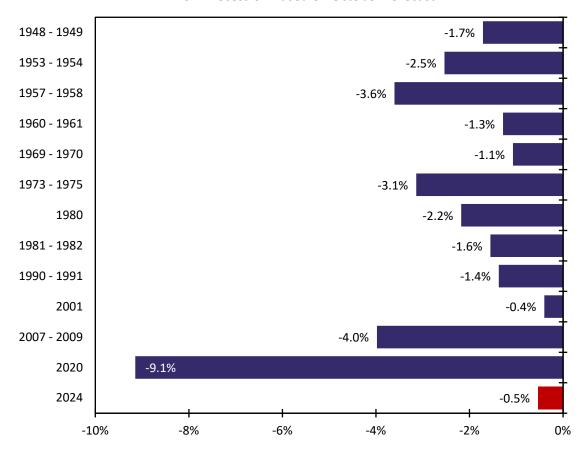
Source: Wells Fargo Corporate & Investment Banking, Bloomberg Data as of 9/13/23

### Economic Activity | Gross Domestic Product

Growth is slowing across the globe with GDP data softening.



### Recession GDP Peak to Trough 2024 Recession Based on October Forecast

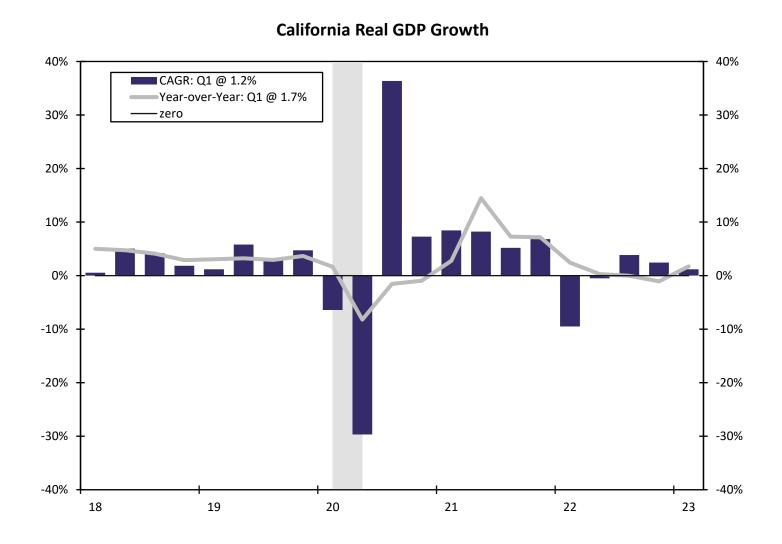


Source: Wells Fargo Corporate & Investment Banking, Wells Fargo Economics

Data as of 10/13/23

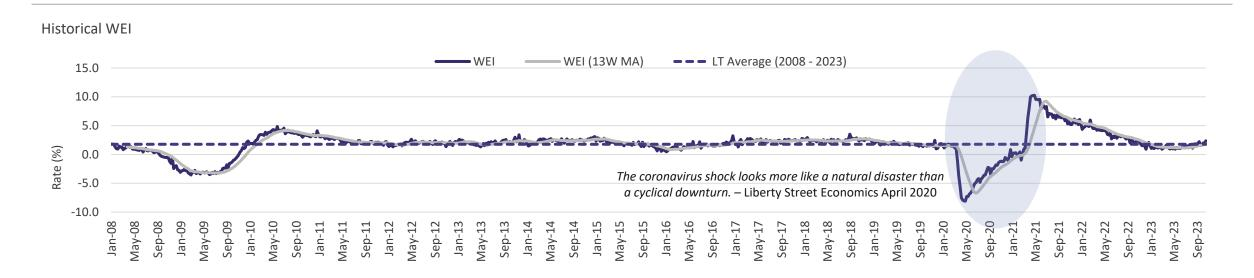
## Economic Activity | California: Real GDP

California has had positive GDP growth for the first three month of 2023. However, the pace of growth is more sustainable compared to rates of economic expansion in late 2020 and 2021.



Source: U.S. Department of Labor and Wells Fargo Economics

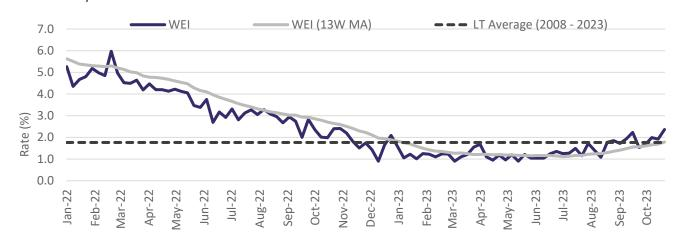
### Economic Activity | Fed Weekly Economic Index



- The WEI measures economic activity in the U.S. based on 10 indicators.
  - The index provides an analysis of consumer behavior, labor market and production.
- The WEI has been below the longer-term average for most of 2023.

#### WEI January 2022- Present

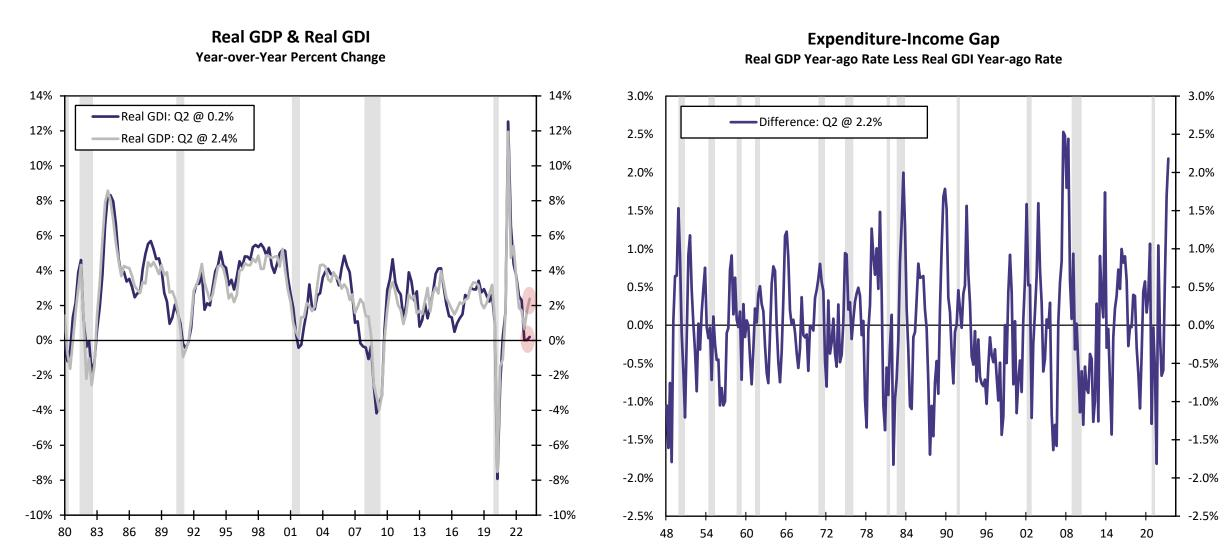
**WELLS FARGO** 



Source: Wells Fargo Corporate & Investment Banking, Federal Reserve, Bloomberg

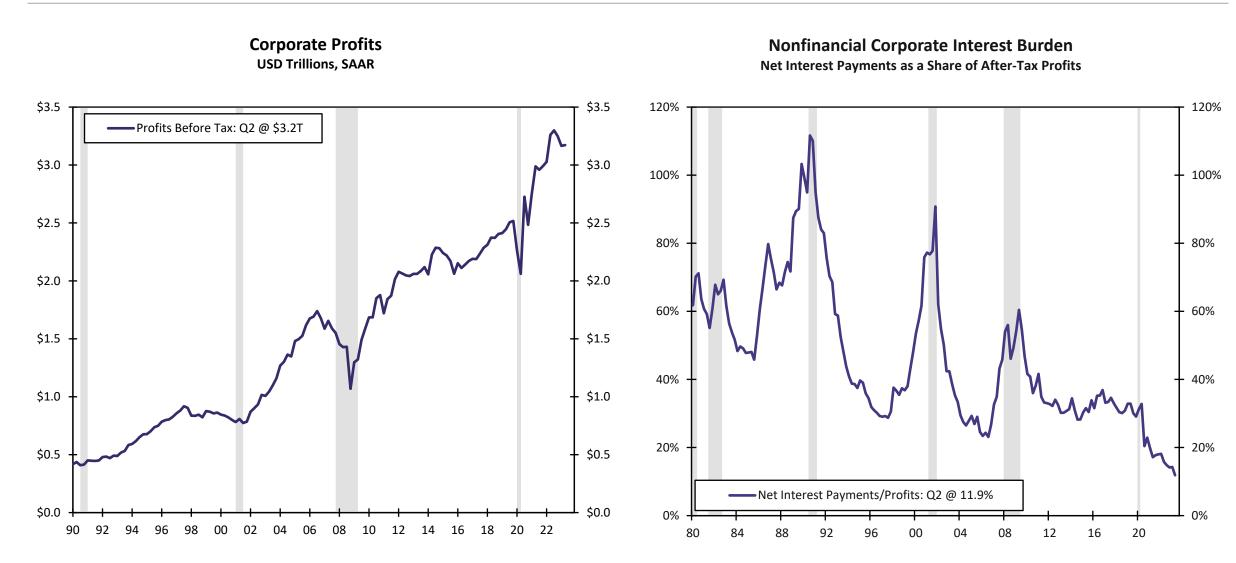
Data as of 10/25/23

### Economic Activity | Widening Gap Between GDP & GDI



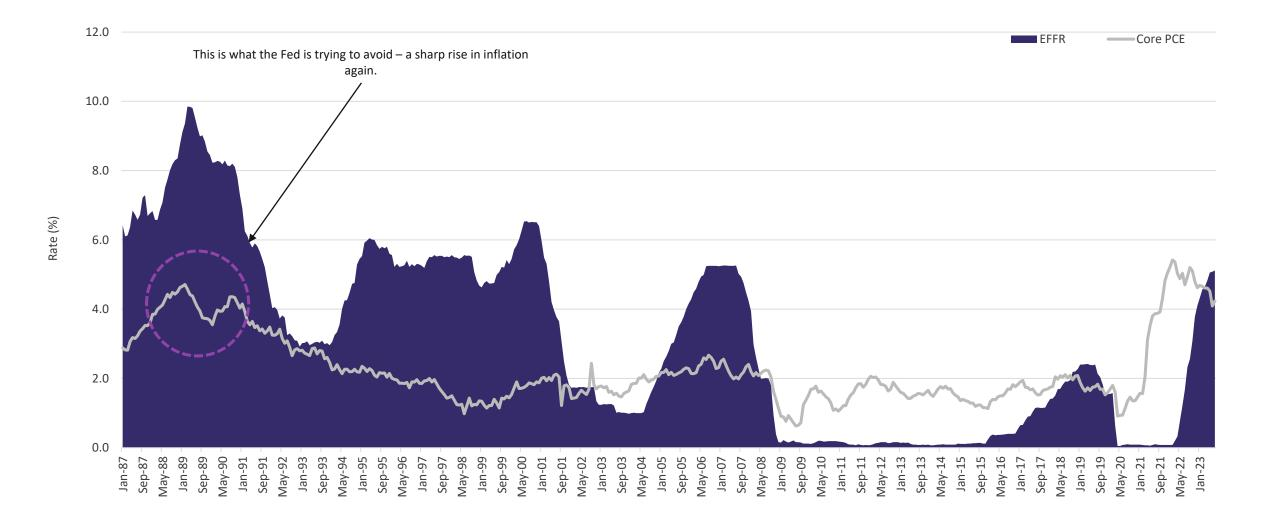
Source: U.S. Department of Commerce and Wells Fargo Economics

### Economic Activity | Where is the GDP/GDI gap Coming from?



Source: U.S. Department of Commerce and Wells Fargo Economics

### Prior Tightening Cycle Lessons have Driven the Current Cycle Fed Reaction

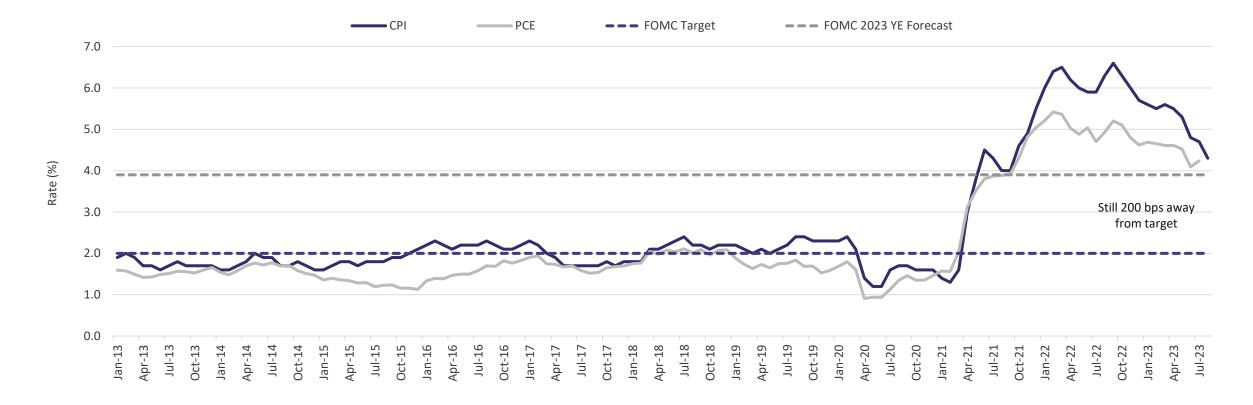


Source: Wells Fargo Corporate & Investment Banking, Bloomberg

Data as of 7/31/23

### Inflation | CPI & PCE

While progress has been made towards the FOMC's inflation forecast this year, current price levels still remain more than 200 basis points wider than target.



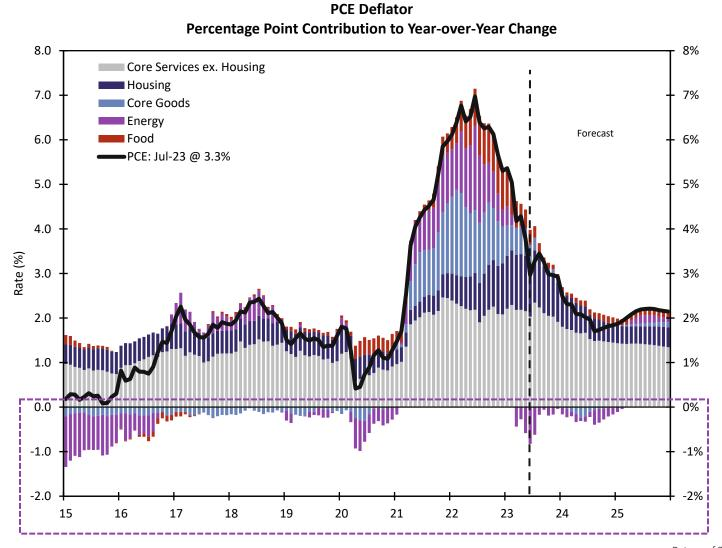
**WELLS FARGO** 

Source: Wells Fargo Corporate & Investment Banking, Federal Reserve, Bloomberg

Data as of 8/31/23

### Fed's Preferred Inflation Measure | Underlying Components

Although priced have cooled across a variety of segments, prices continue to be fueled by services.



Source: Wells Fargo Corporate & Investment Banking, Wells Fargo Economics

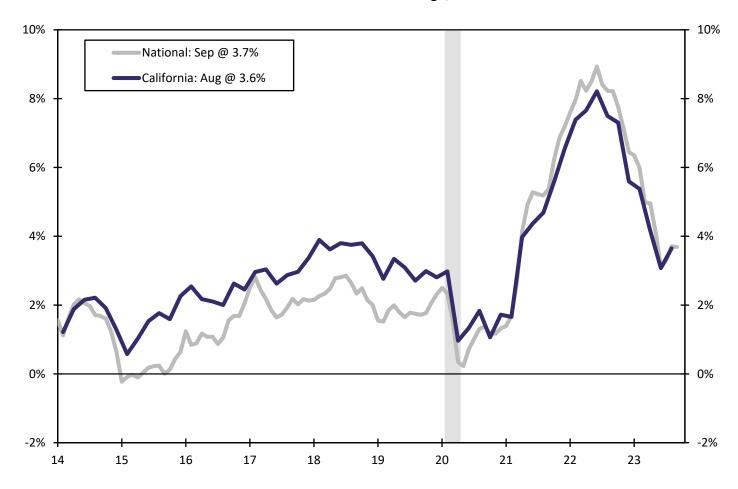
Data as of 7/31/23

### Inflation | California

California's consumer price index inflation has tracked in line with or below the national average through 2022 and 2023.

#### California CPI Inflation Rates

Year-over-Year Percent Change, SA

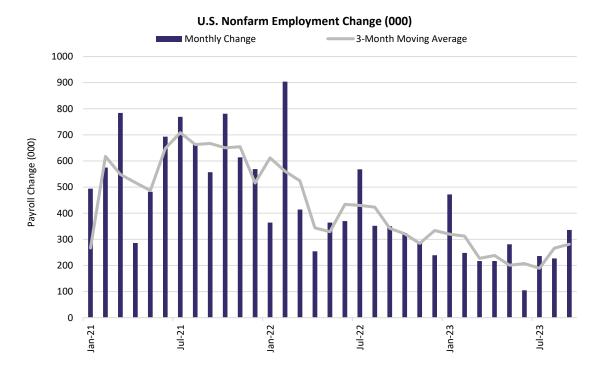


Source: U.S. Department of Labor and Wells Fargo Economics

### Labor Market | U.S. Nonfarm Payrolls

Nonfarm payrolls were unsustainably high for nearly a year and half.

- The job market has cooled, with the hottest numbers *mostly* behind us.
- June August nonfarm payrolls resulted in the lowest level of new jobs added since 2022, but then September surprised to the upside. .



Month	Nonfarm Payrolls Change (000)
Jan-22	364
Feb-22	904
Mar-22	414
Apr-22	254
May-22	364
Jun-22	370
Jul-22	568
Aug-22	352
Sep-22	350
Oct-22	324
Nov-22	290
Dec-22	239
Jan-23	472
Feb-23	248
Mar-23	217
Apr-23	217
May-23	281
Jun-23	105
Jul-23	236
Aug-23	227
Sep-23	336

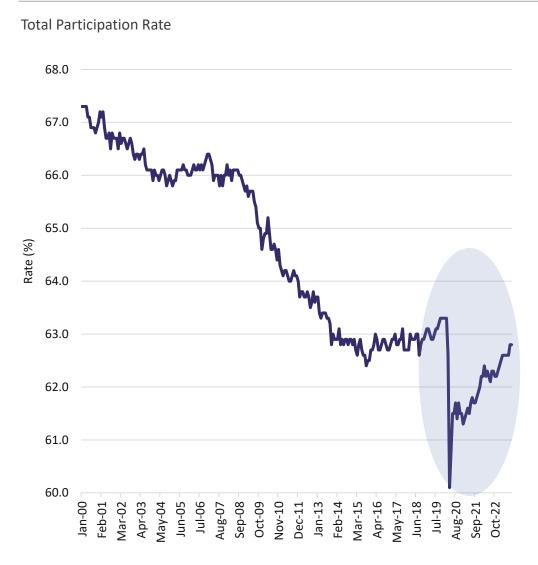
Highest releases

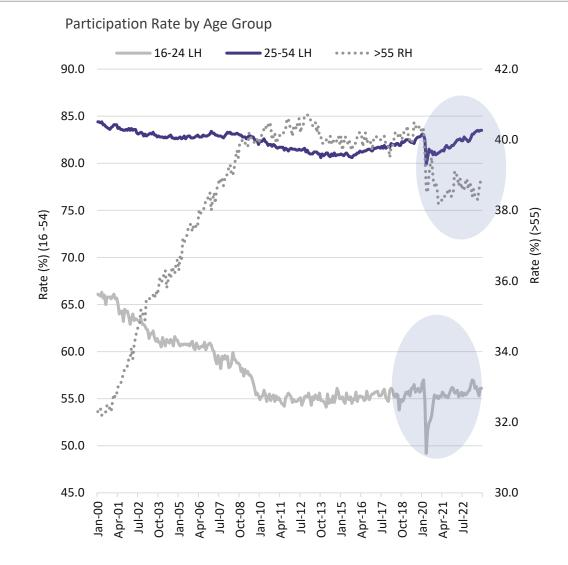
Data as of 10/6/23

12

Source: Wells Fargo Corporate & Investment Banking, Bureau of Economic Analysis

### Labor Market | Labor Force Participation Rate



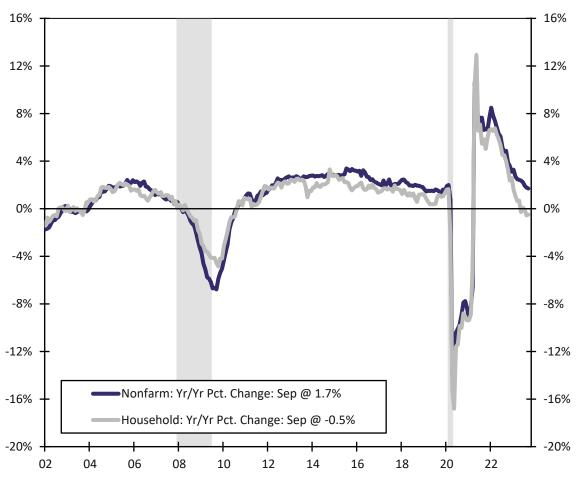


Source: Wells Fargo Corporate & Investment Banking, Bloomberg

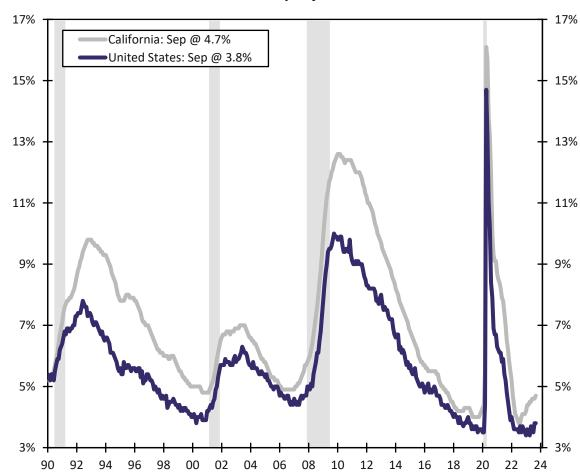
Data as of 10/26/23

### Labor Market | California





#### California vs. U.S. Unemployment Rate Seasonally Adjusted

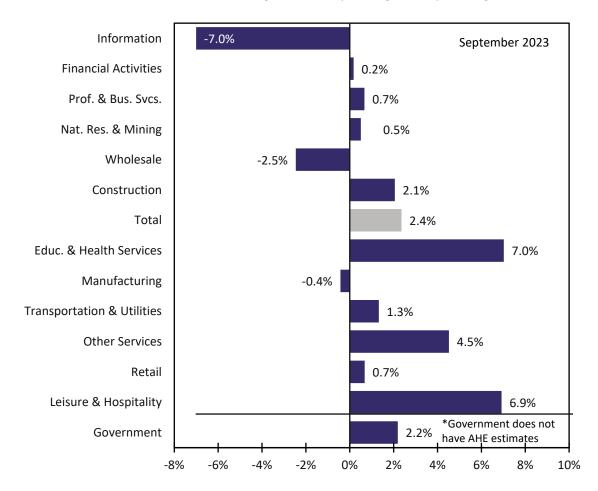


Source: U.S. Department of Labor and Wells Fargo Economics

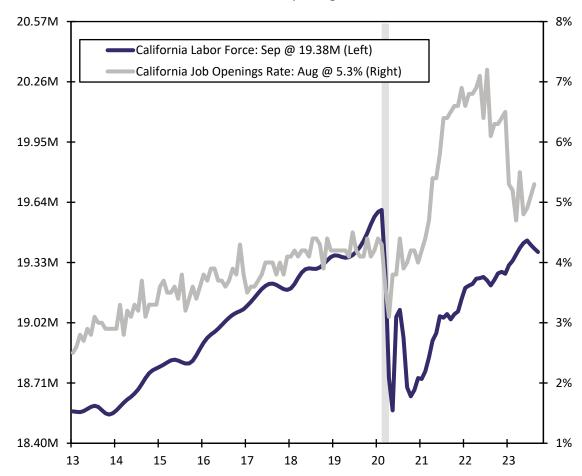
**WELLS FARGO** 

### Labor Market | California

California Job Growth - Past Year Year-over-Year Percent Change, Ranked by Average Hourly Earnings



#### California Labor Force and Job Openings In Millions, Job Openings Rate

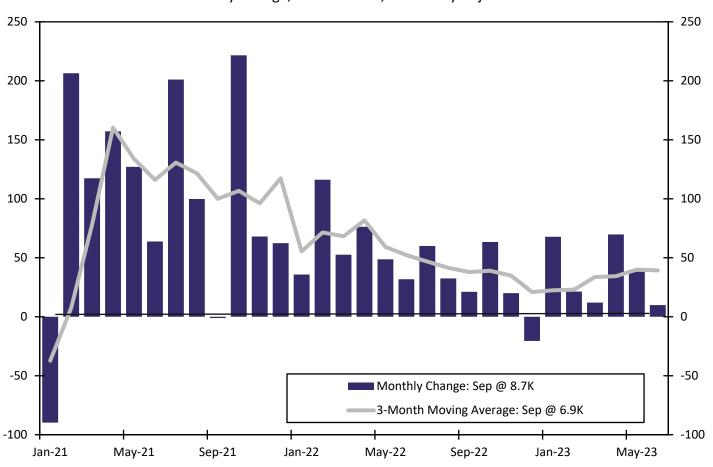


**WELLS FARGO** 

### Labor Market | California

California's nonfarm employment has trended upwards throughout 2023, but is increasing at a decreasing rate. The job market is positive but not as hot as it used to be.

### California Nonfarm Employment Monthly Change, In Thousands, Seasonally Adjusted



Source: U.S. Department of Labor and Wells Fargo Economics

### R-Word

One of the biggest risks to the U.S. economic outlook is Federal Reserve policy.

Wells Fargo's Economic Team expects a mild recession at some point in 2024.

#### **Probit Method**

Suggests a recession within next year is likely.

- Based on Leading Economic Index, S&P 500 and employment component of ISM manufacturing index.
- Probit estimates the probability of a recession at 52% at the end of Q2 (slightly lower than 55% at the end of Q1, but has been above 50% for the past 5 quarters).
- Historically when Probit probability climbs above 50%, a recession begins within the next four quarters.

#### 10-Year/1-Year Treasury Curve

Suggests a recession is on the horizon.

- The inversion in this part of the yield curve has predicted the past 10 recessions, with an average lead time of 12 months.
- This threshold was crossed in July 2022.

#### 10-Year/Federal funds rate

Accommodative Fed policy pivot is nearing.

- In a rising rate environment, when the Fed's policy rate crosses the lowest 10-year yield in that cycle, a policy pivot is likely over the next 18-months.
- This threshold was crossed in March 2022.

Source: Wells Fargo Corporate & Investment Banking, Wells Fargo Economics

### Hawkishness Index

March 2023

"We are not done yet..."

"I am committed to lowering inflation to our 2 percent target...."

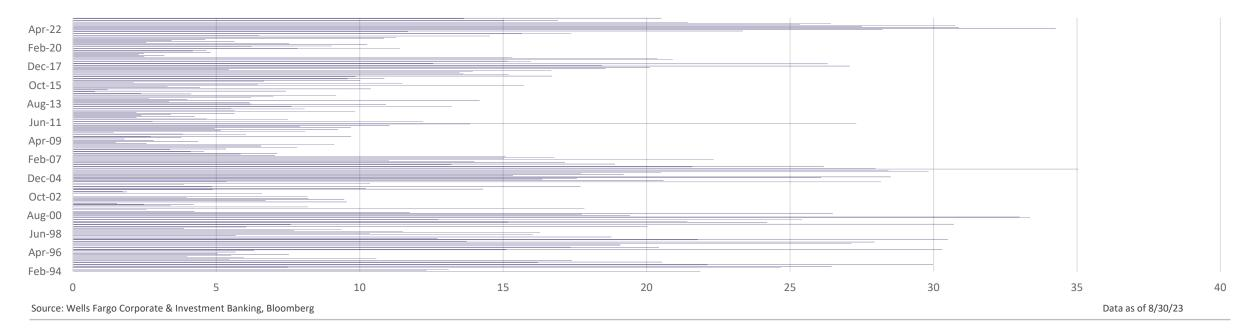
"The risk of not tightening enough is far greater than over tightening..."

Today

"We can be patient..."

"committed to lowering inflation to our 2 percent target...."

"The risk of not tightening enough and over tightening is more balanced..."



### Recent Fed Speak | Alternate Voters

Raphael Bostic, Atlanta Fed

"I am not in a hurry to raise, but I am not in a hurry to reduce either."

"If we reduce too soon, or send signals that we are not resolved, we won't get to 2% — and we have to get to 2%. That's non-negotiable."

Mary Daly, San Francisco Fed

"If we continue to see a cooling labor market and inflation heading back to our target, we can hold interest rates steady and let the effects of policy continue to work."

Thomas Barkin, Richmond Fed

"The path forward depends on whether we can convince ourselves inflationary pressures are behind us or whether we see them persistent. And I'll be watching the labor market closely for those signals."

Loretta Mester, Cleveland Fed

"If the economy looks the way it did at the next meeting similar to the way it looked at our recent meeting, I would do the further rate increase."

October 3<sup>rd</sup>, 2023

October 5th, 2023

October 5<sup>th</sup>, 2023

October 3<sup>rd</sup>, 2023

**Recent Comments** 

Dovish

Hawkish

Wells Fargo Corporate & Investment Banking, Bloomberg

### Recent Fed Speak FOMC Voters

Michael Barr, Board of Governors

"I think it is likely that we'll need to keep rates up for some time in order to get inflation down to 2%. I'm confident that we'll get there." Austan Goolsbee, Chicago Fed

Fed should not assume traditional link between inflation and unemployment: "Believing too strongly in the inevitability of a large tradeoff between inflation and unemployment comes with the serious risk of a nearterm policy error."

Neel Kashkari, Minneapolis Fed

"If the economy is fundamentally much stronger than we realized, on the margin that would tell me rates probably have to go a little bit higher and then be held higher for longer to cool things off." Michelle Bowman, Board of Governors

"I continue to expect that further rate hikes will likely be needed to return inflation to 2% in a timely way,"

October 2<sup>nd</sup>, 2023

October 5th, 2023

September 25th, 2023

September 22<sup>nd</sup>, 2023

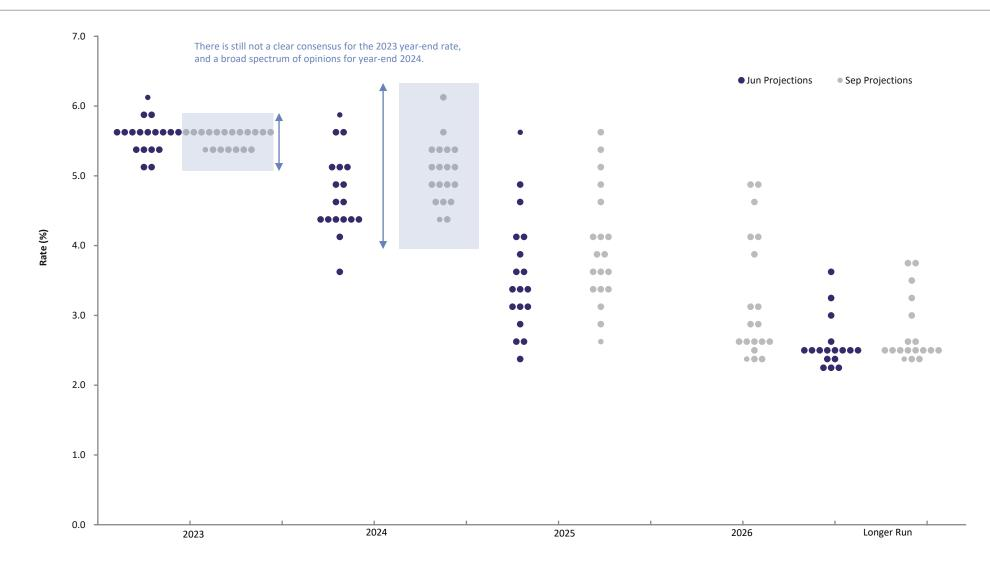
**Recent Comments** 

Dovish

Hawkish

Wells Fargo Corporate & Investment Banking, Bloomberg

### **FOMC Policy Rate Projections**

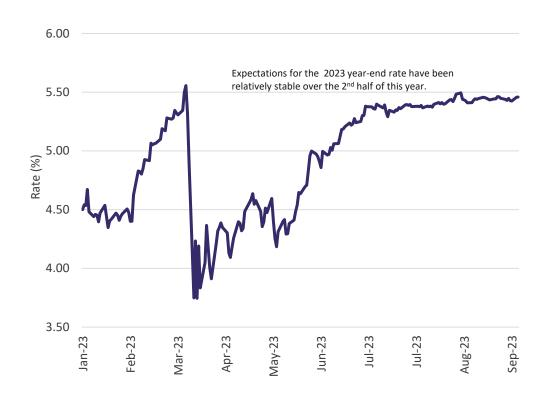


Source: Wells Fargo Corporate & Investment Banking, Federal Reserve

### Rates Outlook

### Bloomberg Market Implied Probabilities

#### December 2023 FOMC Meeting

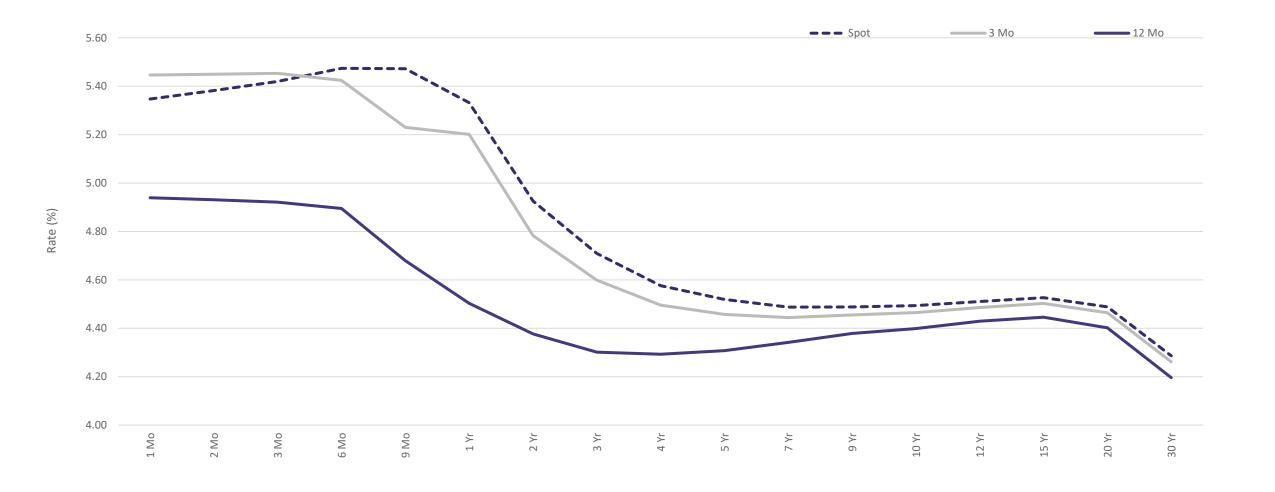


#### December 2024 FOMC Meeting



Source: Wells Fargo Corporate & Investment Banking, Bloomberg Data as of 9/12/23

### U.S. Treasury Curve

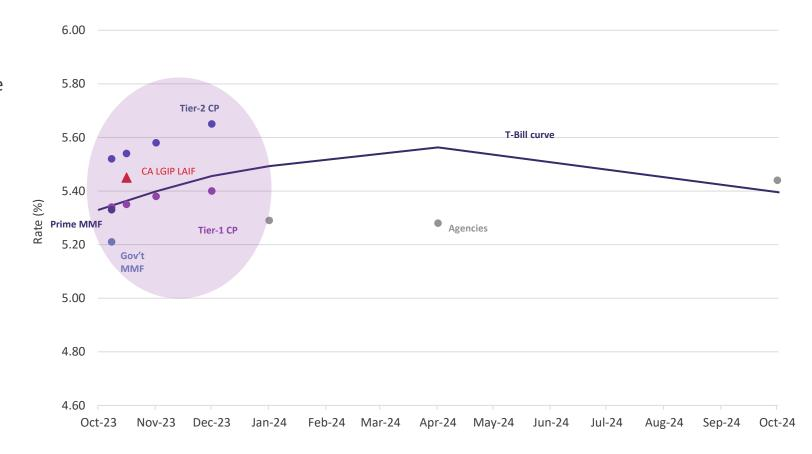


Source: Wells Fargo Corporate & Investment Banking, Bloomberg Data as of 10/9/23

### Value is on the Front End

Alternatives Versus the Treasury Bill Curve (less than one year)

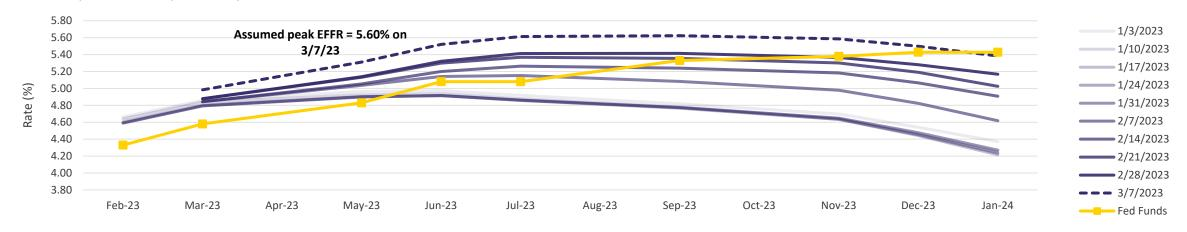
Cash and cash equivalent alternatives on the front-end (maturity of less than 90 days) offer the most value (yield).



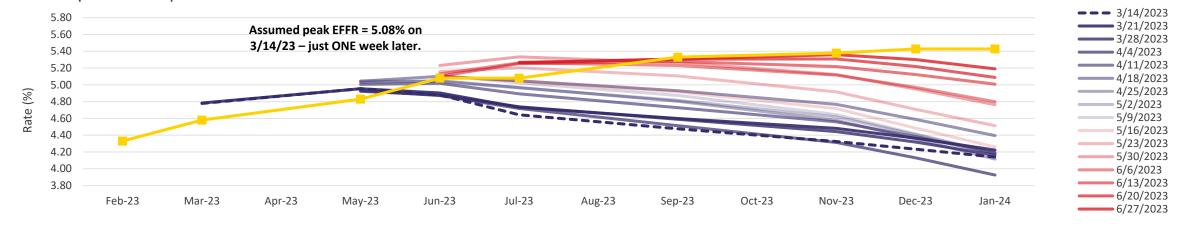
Source: Wells Fargo Corporate & Investment Banking Data as of 10/13/23

### ... But Things can Change...

#### EFFR Expectations | January – March 7<sup>th</sup>, 2023



#### EFFR Expectations | March 14<sup>th</sup> – June 28<sup>th</sup>



Source: Wells Fargo Corporate & Investment Banking, Bloomberg

Data as of 9/12/23

### U.S. Treasury



- S&P downgrade in 2011 from AAA to AA+, Fitch downgrade in 2023 from AAA to AA+.
- "Fiscal deterioration" and repeat "debt limit standoffs".
- Investors generally unmoved by the rating downgrades.

Government Shutdown • Federal agencies discontinue non-essential discretionary functions until new funding legislation is signed into law.



- The legal limit on the total amount of Federal debt the government can accrue.
- Debt limit suspended until January 2025.

### Conclusion

- The consumer is fueling the continued U.S. economic expansion and "soft landing" prospects.
- The biggest risk to the economic outlook right now is Fed policy.
- Although rates are going to decline in the near-term, the pace is uncertain.

### Thank you!

# Corporate & Investment Banking



This publication is intended for institutional accounts only. Please do not forward to any person that does not meet the definition of an Institutional Account as defined in FINRA Rule 4512.

This Commentary is a product of Wells Fargo Corporate and Investment Banking ("CIB") Fixed Income Sales and Trading and is not a product of Wells Fargo Research. The views expressed herein might differ from those of Research.

This communication is for informational purposes only, is not an offer, solicitation, recommendation or commitment for any transaction or to buy or sell any security or other financial product, and is not intended as investment advice or as a confirmation of any transaction. Interested parties are advised to contact the entity with which they deal, or the entity that provided this report to them, if they desire further information.

This communication not intended to provide, and must not be relied on for, accounting, legal, regulatory, tax, business, financial or related advice. No person providing any Materials is acting as fiduciary or advisor. You must consult with your own advisors as to the legal, regulatory, tax, business, financial, investment and other aspects of the Materials.

CIB and its investment representatives do not act as Municipal Advisors and only provide investment advice or recommendations with respect to bond proceeds as permitted by available exemptions.

#### Accuracy of Information

The information in this report has been obtained or derived from sources believed by CIB to be reliable but CIB does not represent that this information is accurate or complete. Any opinions or estimates contained in this report represent the judgment of CIB at this time and are subject to change without notice. CIB and its affiliates may from time to time provide advice with respect to, acquire, hold or sell a position in, the securities or instruments named or described in this report.

#### Important Disclosures Relating to Conflicts of Interest and Potential Conflicts of Interest

CIB may sell or buy the subject securities or other financial products to/from customers on a principal basis. CIB has or may have proprietary positions in the securities or other financial products mentioned herein. The trading desk has or may have proprietary positions in the securities or financial products mentioned herein. The author's compensation is based on, among other things, CIB's overall performance, the profitability of CIB's Markets Division and the profitability of the trading desk.

Wells Fargo Corporate & Investment Banking (CIB) and Wells Fargo Securities (WFS) are the trade names used for the corporate banking, capital markets, and investment banking services of Wells Fargo & Company and its subsidiaries, including but not limited to Wells Fargo Securities, LLC, member of NYSE, FINRA, NFA, and SIPC, Wells Fargo Prime Services, LLC, member of FINRA, NFA and SIPC, and Wells Fargo Bank, N.A., member NFA and swap dealer registered with the CFTC and security-based swap dealer registered with the SEC, member FDIC. Wells Fargo Securities, LLC and Wells Fargo Prime Services, LLC, are distinct entities from affiliated banks and thrifts.

SECURITIES: NOT FDIC-INSURED/NOT BANK-GUARANTEED/MAY LOSE VALUE