Preliminary Market Profile for California Secure Choice

SCIB Meeting May 26, 2015

Nari Rhee, PhD UC Berkeley Center for Labor Research and Education

Methodology

 Data source - Current Population Survey ASEC* from BLS/Census Bureau, covering 2011-2013

Universe

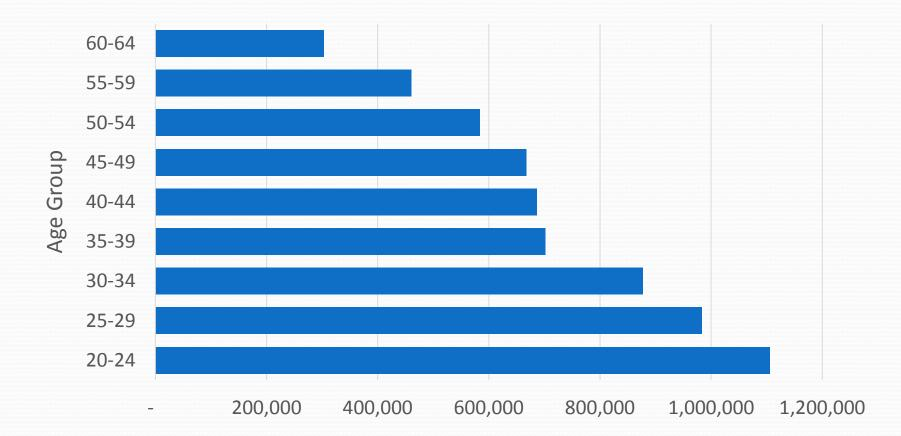
- private sector wage & salary employees
- work for employer that does not offer retirement plan
- firm size 5+ employees
- <u>age 20-64</u>
- Basic demographic and economic characteristics
- Results are preliminary, subject to revision

*Downloaded via IPUMS, Univ. of MN MPC.

Key findings on workers eligible for CSC RSP

- Most are young, single, people of color, FT
- Only 10% have spouse with 401k or pension
- Low median individual earnings \$23k overall, \$36k FT/year-round
- However, family income spans from low-to middle income
- Large aggregate wage base over \$200B

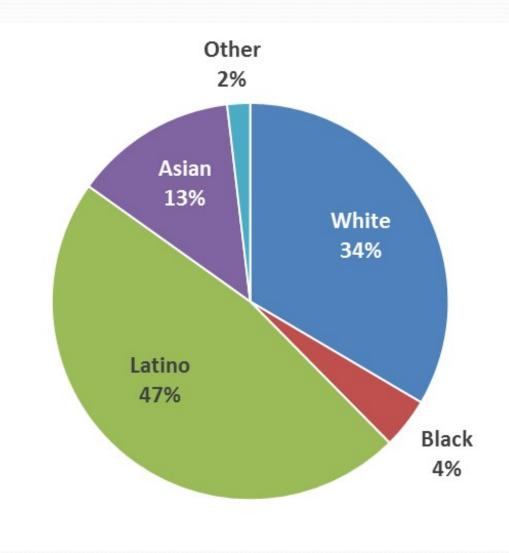
About 6 million workers potentially eligible, half are age 36 or younger



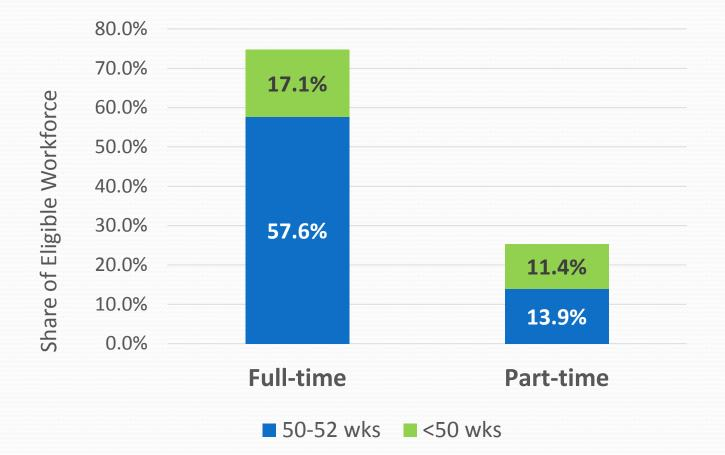
Gender & family structure

- 55% men, 45% women
- 44% married, living with spouse; 56% single
- 43% live with own children
- 78% live with family members of any kind
- Only 10.3% of eligible workers have a spouse with access to a workplace retirement plan;
 8.7% have spouses who participate)

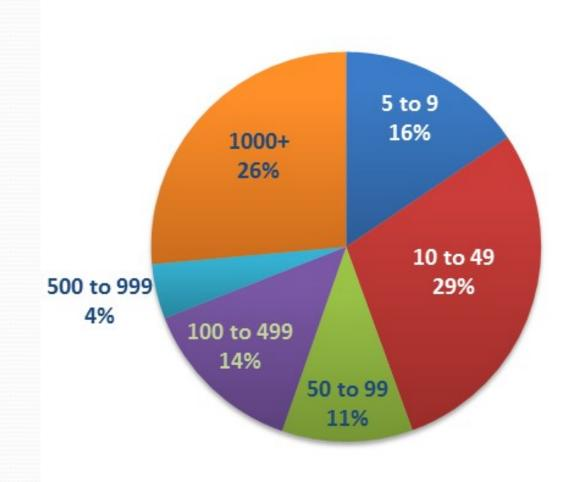
Racial-ethnic profile



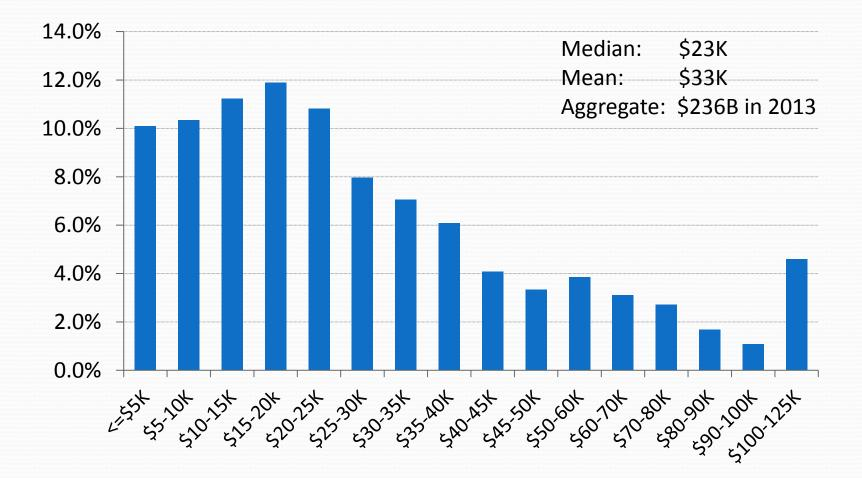
FT/PT status



Firm size profile



Wage income profile (\$2013)



Questions?

nari@berkeley.edu