

CalSavers Retirement Savings Program Participation & Funding Snapshot as of 10/31/21

Employers		10/31/2021	9/30/2021	Change	% Change	
1	Employers Registered	17,025	14,413	2,612	18.1%	
2	Employers That Uploaded Roster	11,020	10,183	837	8.2%	
3	Employers That Started Payroll Deductions	6,277	5,929	348	5.9%	
4	Exempted Employers	54,849	52,859	1,990	3.8%	

Participants

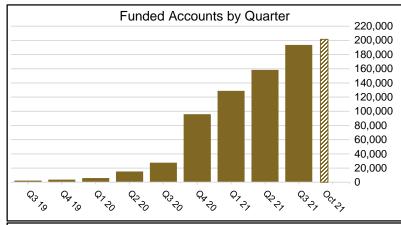
5	Funded Accounts	201,492	193,622	7,870	4.1%
6	Payroll Contributing Accounts	216,504	207,469	9,035	4.4%
7	Multiple Employer Accounts	66,041	60,729	5,312	8.7%
8	Self-Enrolled Funded Accounts	595	477	118	24.7%
9	Effective Opt-Out Rate	29.60%	29.70%	-0.11%	-0.4%

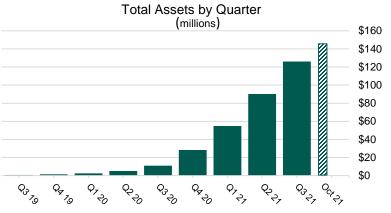
Funding

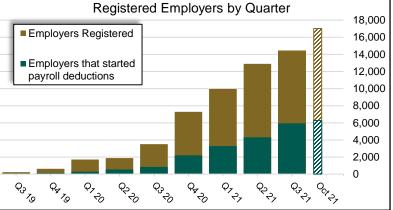
10 Total Assets	\$144,760,876	\$126,145,383	\$18,615,493	14.8%
11 Average Funded Account Balance	\$718	\$652	\$67	10.3%
12 Total Contributions Amount	\$154,361,668	\$138,972,395	\$15,389,273	11.1%
13 Average Monthly Contribution Amount	\$138	\$143	-\$4	-3.1%
14 Median Monthly Contribution Amount	\$112	\$116	-\$4	-3.3%
15 Average Contribution Rate	5.02%	5.02%	0.00%	0.0%
16 Amount of Withdrawals	\$15,665,723	\$13,720,246	\$1,945,478	14.2%
17 Accounts with a Full Withdrawal	27,000	25,102	1,898	7.6%
18 Accounts with a Partial Withdrawal	1,702	1,477	225	15.2%
19 Withdrawal Rate*	12.47%	12.10%	0.37%	3.1%

Status of Estimated Eligible Employers by Wave

\\\\(\(\bar{\bar{\bar{\bar{\bar{\bar{\bar{	Employers Employers		Total Employers Total Estimated		Employer	Employers Added Roster		Employers Started Payroll	
Wave (Deadline)	Registered	Exempted	Responded	Eligible Employers [^]	Response Rate	Employers	% of Registered	Employers	% of Registered
Wave 1 (9/30/20)	1,786	5,203	6,989	7,918	88.27%	1,627	91.10%	1,339	74.97%
Wave 2 (6/30/21)	3,491	4,882	8,373	11,208	74.71%	2,489	71.30%	1,683	48.21%
Wave 3 (6/30/22)	11,748	44,764	56,512	281,625	20.07%	6,904	58.77%	3,255	27.71%
Total	17,025	54,849	71,874	300,751	23.90%	11,020	64.73%	6,277	36.87%







^{*}The withdrawal rate is calculated as Accounts with a full withdrawal as a percent of Payroll Contributing Accounts
Amployer size is recalculated annually based on data obtained from the Employment Development Department. Data in the table above reflects the recalculation based on 2020 EDD reports.

