

CalSavers Retirement Savings Program Participation & Funding Snapshot as of 10/31/2022

Employers		10/31/2022	9/30/2022	Change	% Change
1	Employers Registered	110,832	109,245	1,587	1.5%
2	Employers That Uploaded Roster	90,418	88,498	1,920	2.2%
3	Employers That Started Payroll Deductions	34,271	32,579	1,692	5.2%
4	Employers Facilitating Deductions (last 90 days)	32,279	31,051	1,228	4.0%
5	Exempted Employers	115,495	113,752	1,743	1.5%

Participants

6 Funded Accounts	372,801	360,237	12,564	3.5%
7 Payroll Contributing Accounts	403,799	389,187	14,612	3.8%
8 Multiple Employer Accounts	205,746	195,009	10,737	5.5%
9 Self-Enrolled Funded Accounts	1,219	1,163	56	4.8%
10 Effective Opt-Out Rate	37.10%	37.41%	-0.31%	-0.8%

Funding

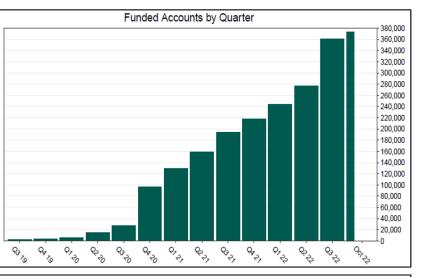
\$310,311,431	\$272,215,635	\$38,095,796	14.0%
\$832	\$756	\$77	10.2%
\$410,920,085	\$380,470,869	\$30,449,215	8.0%
\$166	\$166	-\$1	-0.3%
\$130	\$132	-\$2	-1.4%
5.07%	5.07%	0.00%	0.0%
\$58,041,233	\$53,300,368	\$4,740,865	8.9%
56,921	53,433	3,488	6.5%
5,838	5,436	402	7.4%
14.10%	13.73%	0.37%	2.7%
	\$832 \$410,920,085 \$166 \$130 5.07% \$58,041,233 56,921 5,838	\$832 \$756 \$410,920,085 \$380,470,869 \$166 \$166 \$130 \$132 5.07% 5.07% \$58,041,233 \$53,300,368 56,921 53,433 5,838 5,436	\$832 \$756 \$77 \$410,920,085 \$380,470,869 \$30,449,215 \$166 \$166 -\$1 \$130 \$132 -\$2 5.07% 5.07% 0.00% \$58,041,233 \$53,300,368 \$4,740,865 56,921 53,433 3,488 5,838 5,436 402

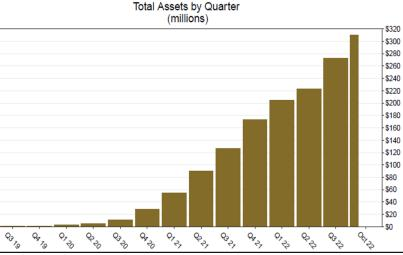
Status of Estimated Eligible Employers by Wave

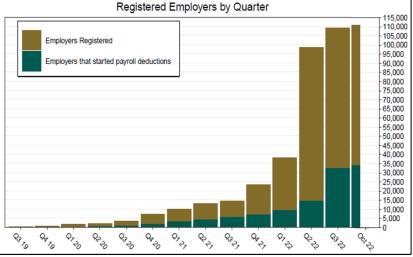
Wave (Deadline)	Employers Registered	Employers Exempted	Total Employers Responded	Total Estimated Eligible Employers^	Employer Response Rate
Wave 1 (9/30/20)	1,702	5,640	7,342	7,542	97.3%
Wave 2 (6/30/21)	3,583	5,847	9,430	10,216	92.3%
Wave 3 (6/30/22)	98,237	99,522	197,759	227,608	86.9%
Subtotal Waves 1-3	103,522	111,009	214,531	245,366	87.4%
Newly Mandated (12/31/22)	6,587	4,322	10,909	25,917	42.1%
Early Action ³ (12/31/23)	723	164	887	N/A	N/A
Total	110,832	115,495	226,327	271,283	83.4%

1. The withdrawal rate is calculated as Accounts with a full withdrawal as a percent of Payroll Contributing Accounts

3. Early Action refers to employers who registered or reported an exemption prior to any notifications distribution and their deadline is 12/31/23.







^{2.} Employer size is recalculated annually based on data obtained from the Employment Development Department. Data in the table above reflects the recalculation based on 2021 EDD reports

Chart 1: Funded Accounts

As of 10/31/2022



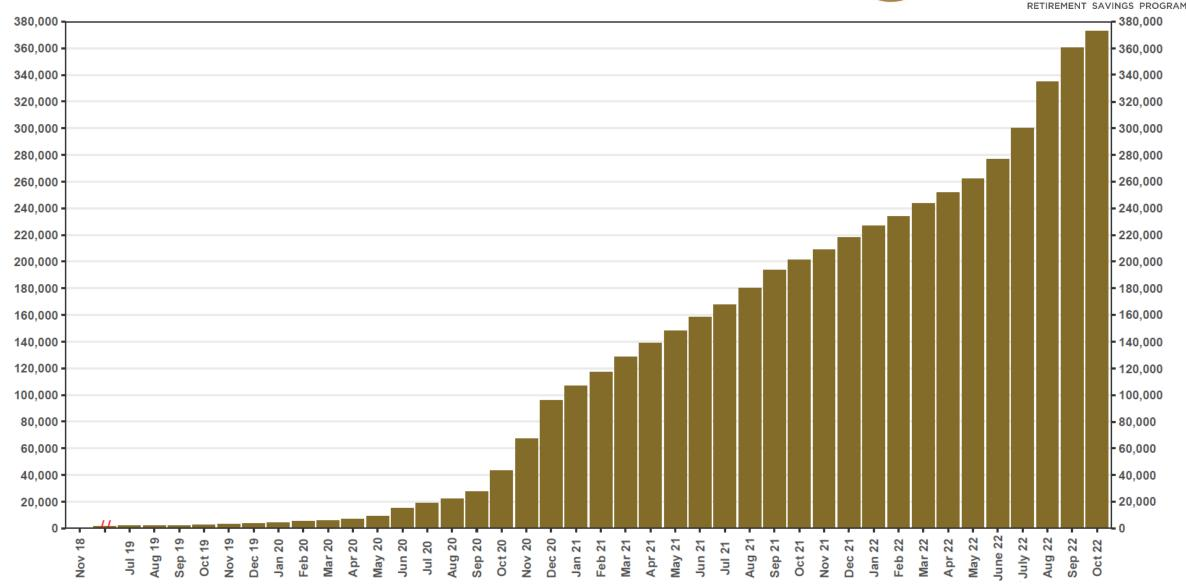


Chart 2: Total Assets

As of 10/31/2022



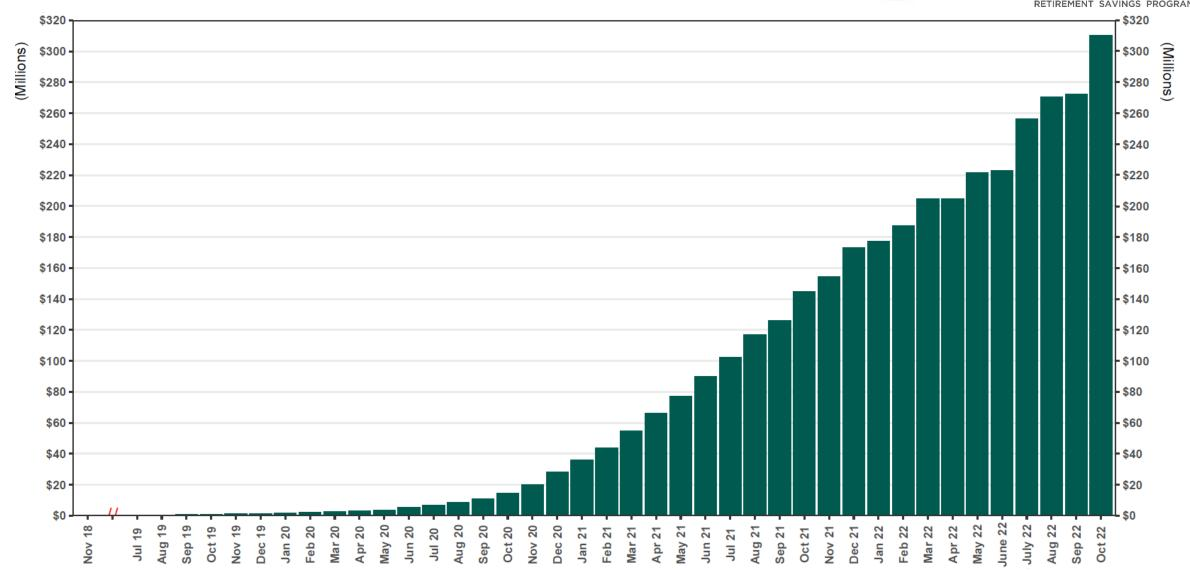


Chart 3: Average Funded Account Balance

As of 10/31/2022



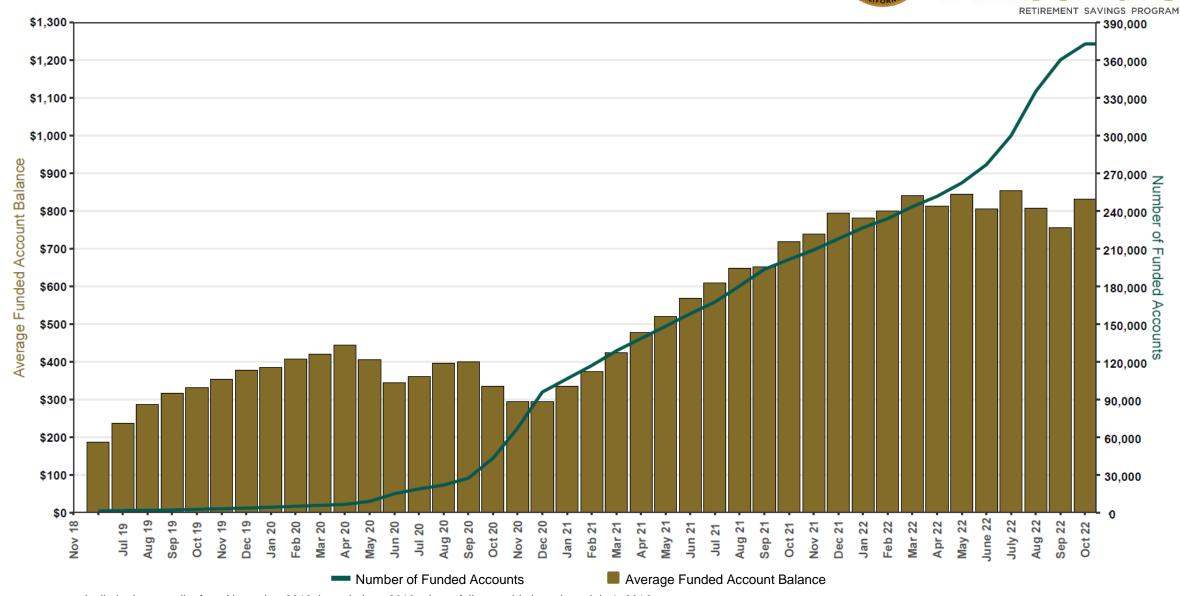


Chart 4: Distribution of Accounts by Balance

As of 10/31/2022



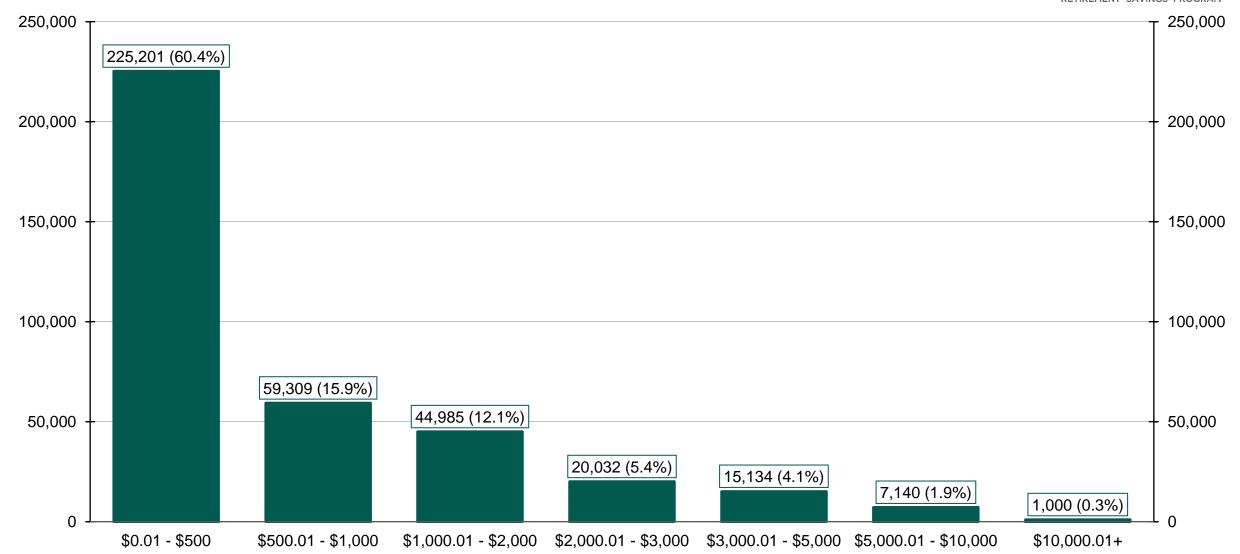


Chart 5: Monthly Contributions Per Saver

As of 10/31/2022



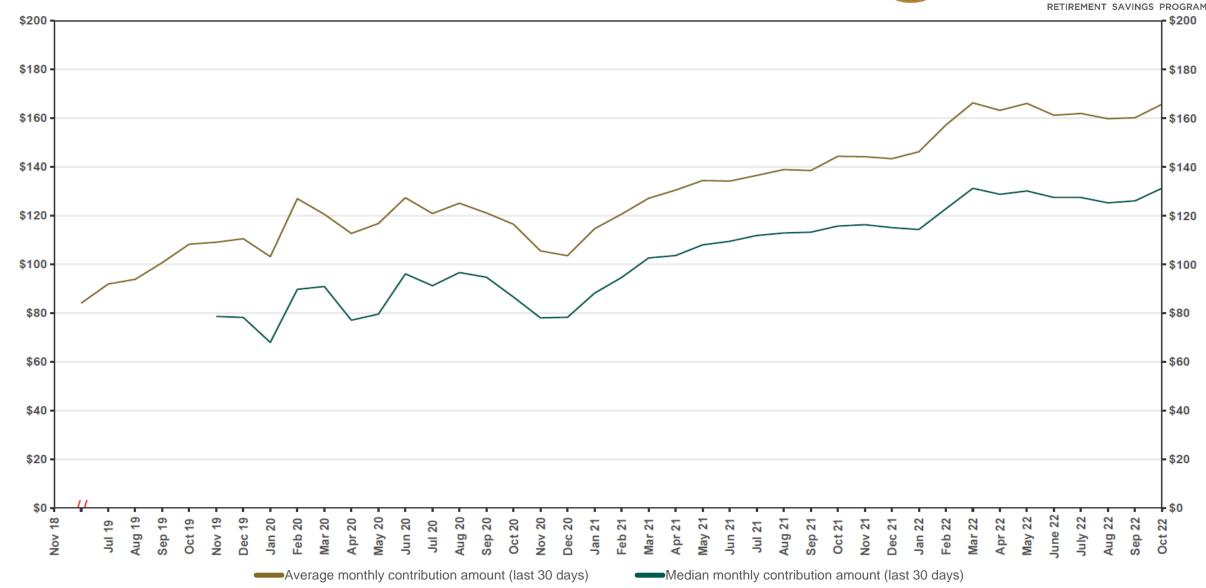


Chart 6: Status of All Registered Employers

As of 10/31/2022



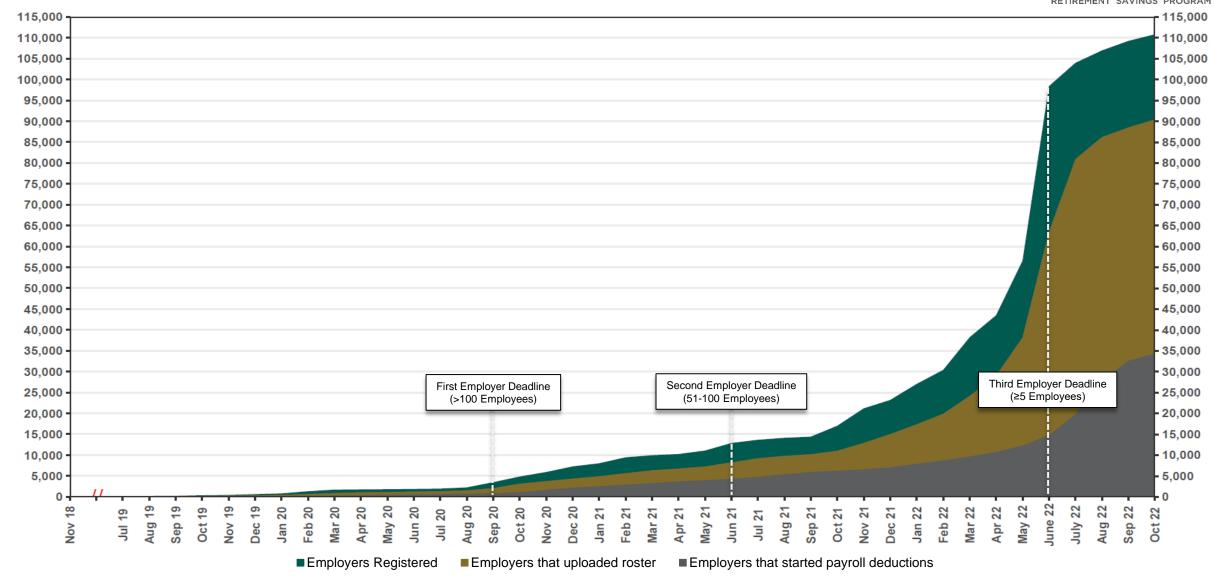
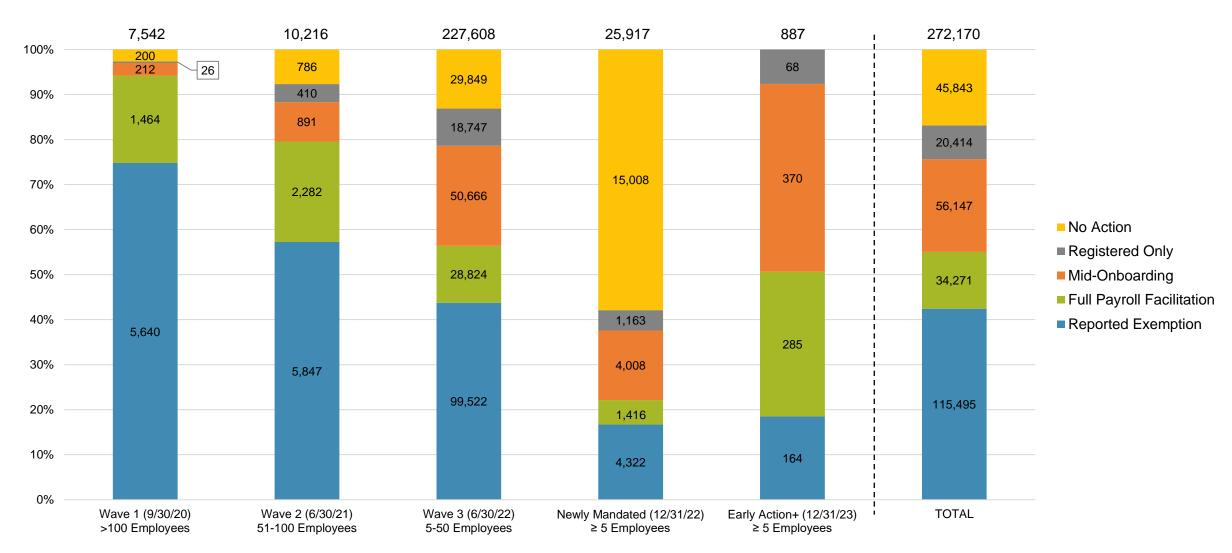


Chart 7: Employer Status by Wave

As of 10/31/2022

Employer registration deadlines shown in parentheses





⁺ Early Action refers to employers who registered or reported an exemption prior to any notifications distribution and their deadline is 12/31/23.

Chart 8: Accounts w/a Full Withdrawal as % of Payroll Contributing Accounts

As of 10/31/2022



